A CAT CAKE

by Dolors Masats





INGREDIENTS

One sponge cake



One glass of chocolate cream



One jar of strawberry jam



One chocolate doughnut



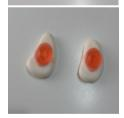
Six chocolate sticks ggs



One round gummy sweet



Two gummy e



One red licorice stick



UTENSILS



One plate



One knife



One spoon 1.



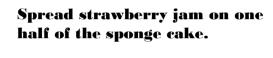
Cut the sponge cake horizontally into two halves.

2.

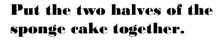


Put the top of the sponge cake on a plate.

3.



4.



5.

Spread the chocolate cream on top of the sponge cake.

6.

Put the cake on a plate.

7.

Cut a doughnut into two.

8. 9. 10. 11. **12**. 13. 14. 15.

Use the two halves of a doughnut to make the ears.

Use the two gummy eggs to make the eyes.

Use the round gummy sweet to make the nose.

Add three chocolate stickers below the right eye to make the whiskers.

Add three chocolate stickers below the left eye to make the whiskers.

Cut a small piece of red licorice.

Use the small piece of licorice to make the mouth.

The cake is ready to eat. Congratulations!!!